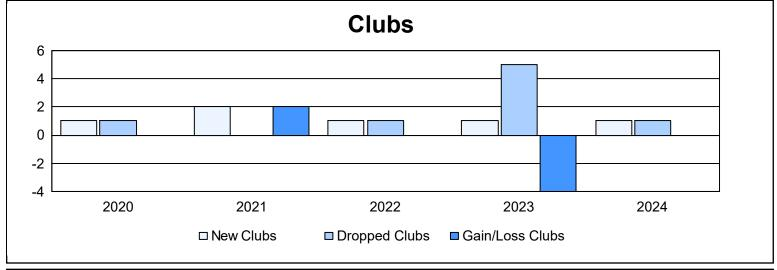
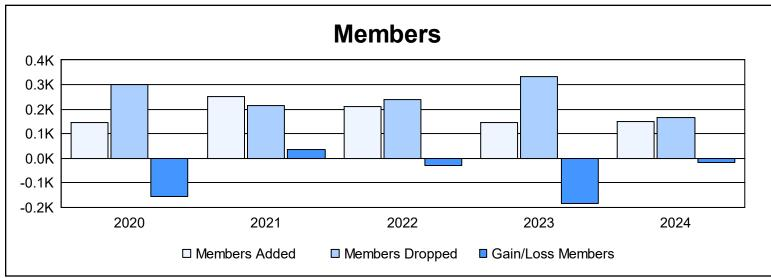
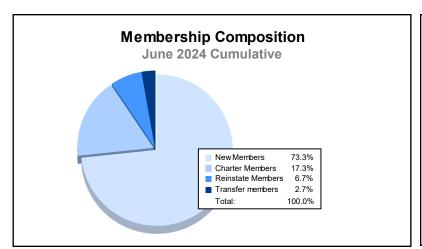
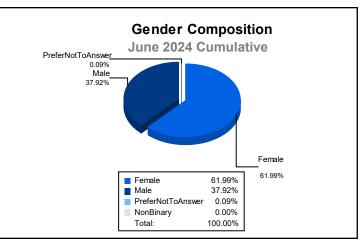
District LA 3 As of June 2024 Cumulative

Year	New Clubs	Dropped Clubs	Gain/ Loss Clubs	New Members	Charter Members	Reinstate Members	Transfer Members	Total Member Added	Total Members Dropped	Gain/ Loss Members
2019-2020	1	1	0	102	26	9	9	146	302	-156
2020-2021	2	0	2	188	57	3	2	250	214	36
2021-2022	1	1	0	133	48	14	14	209	238	-29
2022-2023	1	5	-4	93	29	13	12	147	331	-184
2023-2024	1	1	0	110	26	10	4	150	166	-16
Average	1	2	0	125	37	10	8	180	250	-70









MBR0065 Page 2 of 2 8/14/2024 5:23:46PM